# **Slovak Republic**

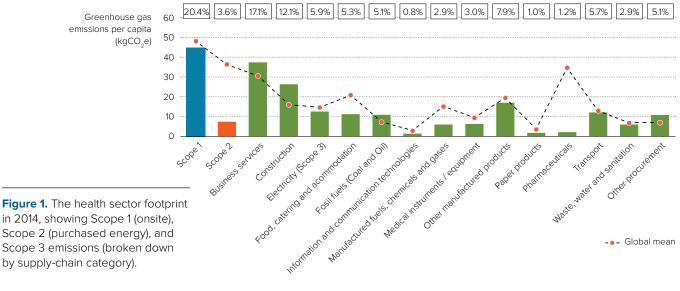
HEALTH SECTOR EMISSIONS FACT SHEET

#### Global Road Map for Health Care Decarbonization

#### Key facts (2014)

Health care spending as % of GDP:	<b>6.9</b> %	Health care emissions as % of national total:	<b>2.8</b> %
Health care gross emissions (MMtCO <sub>2</sub> e) <sup>1</sup> :	1.2	Health care per capita emissions (tCO <sub>2</sub> e) <sup>1</sup> :	0.22
Rank among 68 nations in study, gross emissions:	55	Rank among 68 nations in study, per capita	
Proportion of emissions from domestic economy:	50.9%	emissions:	49

#### **Topography:** Slovak Republic's health care climate footprint



in 2014, showing Scope 1 (onsite), Scope 2 (purchased energy), and Scope 3 emissions (broken down by supply-chain category).

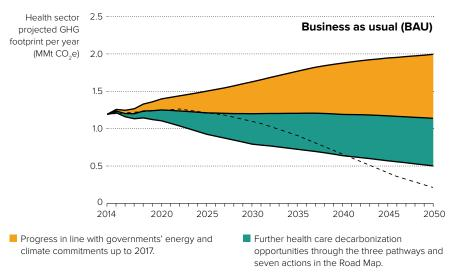
# Trajectories: Common but differentiated responsibilities and respective capabilities

Annual net 1.4 The Road Map establishes trajectories emissions per that require a steep or steady decline capita 1.2 in emissions from the wealthiest and [tCO\_e/capita/ biggest polluting health care sectors, year] 1.0 while allowing room for an increase in emissions that peak between now and 0.8 the end of the present decade in low- and middle-income countries. 0.6 Despite the differences, achieving any 04 one of these trajectories will require immediate action by all health systems to 0.2 change course toward zero emissions. Slovak Republic is assigned to the 0 . 2046 early peak trajectory, which requires 2014 2018 2022 2026 2030 2034 2038 2042 2050 immediate action to change course and Steep decline begin implementing decarbonization Figure 2: Per capita emissions target Steady decline strategies together with green UHC. trajectories across nations assigned to Early peak Late peak the four decarbonization trajectories.

- - Average

National footprint data is based on modelling performed by HCWH and Arup, using the WIOD input-output database and national health 1 expenditure data for 2014. For more information on this study please see the Road Map report, Annexes, and fact sheet guides available online: healthcareclimateaction.org/roadmap

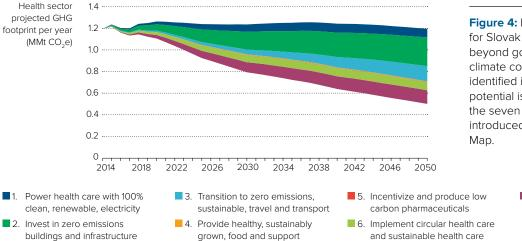
## Charting a course: Decarbonizing Slovak Republic's health care sector



**Figure 3:** The national Road Map for health sector emissions reduction. The top line shows forecasted growth in emissions with no further climate action. Overlaid are two estimates for the potential decarbonization of Slovak Republic's health sector. Also shown is the national target trajectory, based on the trajectories shown in Figure 2.

- - Target trajectory

# Acting on emissions: Seven high-impact actions for health care decarbonization



climate-resilient agriculture

**Figure 4:** Emissions reduction potential for Slovak Republic's health sector beyond government energy and climate commitments up to 2017, as identified in the Road Map model. This potential is shown broken down by the seven high-impact action areas introduced and discussed in the Road Map.

> 7. Establish greater health system effectiveness

### Driving change: Recommendations for achieving zero emissions health care

waste management

The following are four high-level recommendations for all nations that can serve as a basis for health care decarbonization.\* In addition, each country will need to develop a customized approach that is tailored to its own situation.

- 1. Commit to zero emissions health care: Make a public commitment to achieve net zero, climate resilient health care by 2050 or sooner. Include health care decarbonization in the Nationally Determined Contribution to the Paris Agreement. Establish a baseline, create a national roadmap, develop a detailed action plan, and invest in implementation.
- 2. Link zero emissions with health equity and climate resilience: Align cost-effective, climate-smart health care with achieving the Sustainable Development Goals as well as COVID-19 response and recovery. Implement green UHC, decarbonization, and resilience strategies, like powering health care with onsite renewable energy, in order to improve access to health care delivery while fostering facility, system, and community resilience.
- **3.** Promote cross-sectoral climate and health action: Engage with the health care supply chain to foster zero emissions energy, buildings, transport, pharmaceuticals, agriculture, and industry. Incentivize innovation and a circular economy approach. Support the implementation of climate commitments and policies in the wider economy and society that reduce air pollution, protect public health from climate change, and foster health care decarbonization.
- **4. Communicate and activate:** Lead by example. Train health professionals as climate leaders and implementers. Mobilize the sector's ethical, economic, and political clout to influence and accelerate climate action in other sectors of society.
- \* For a full set of recommendations and specific actions see Chapters 6 and 7 of the Road Map as well as Appendix 3.

